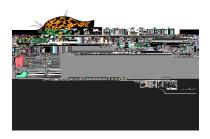
# Arthur A. Benjamin Health Professions High School

2022-2023 School Accountability Report Card (Published During the 2023-2024 School Year)



General Information about the S	School Accountability Report Card (SARC)
SARC Overview	- 
DATA QUEST	
California School California School California School	
Internet Access	

#### **About this School**


## 2022-23 Student Enrollment by Grade Level


Grade Level	Number of Students
Grade 9	
Grade 10	
Grade 11	
Grade 12	
Total Enrollment	

## 2022-23 Student Enrollment by Student Group

Student Group	Percent of Total Enrollment
Female	
Male	
American Indian or Alaska Native	
Asian	
Black or African American	
Filipino	
Hispanic or Latino	
Native Hawaiian or Pacific Islander	
Two or More Races	
White	
English Learners	
Foster Youth	
Migrant	
Socioeconomically Disadvantaged	
Students with Disabilities	

A. Conditions of Learning	State Priority: Basic





Health		

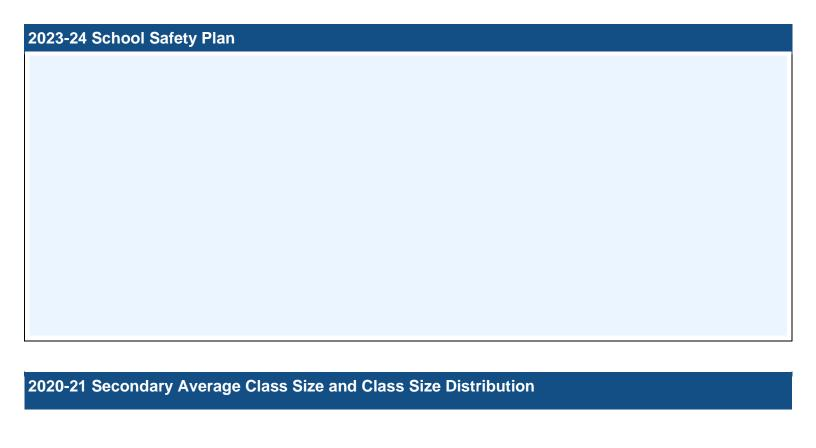
Percentage of Students Meeting or Exceeding the State Standard on CAASPP						
Subject	School 2021-22	School 2022-23	District 2021-22	District 2022-23	State 2021-22	State 2022-23
English Language Arts/Literacy						
Mathematics						



**CAASPP** 

B. Pupil Outcomes	State Priority: Other Pupil Outcomes

C. Engagement	State Priority: Pupil Engagement



#### 2022-23 Secondary Average Class Size and Class Size Distribution

Subject	Average Class Size	Number of Classes with 1-22 Students	Number of Classes with 23-32 Students	Number of Classes with 33+ Students
English Language Arts				
Mathematics				
Science				
Social Science				

## 2022-23 Ratio of Pupils to Academic Counselor

Title	Ratio
Pupils to Academic Counselor	

## Fiscal Year 2021-22 Expenditures Per Pupil and School Site Teacher Salaries

Level	Total Expenditures	Expenditures
	Per Pupil	

